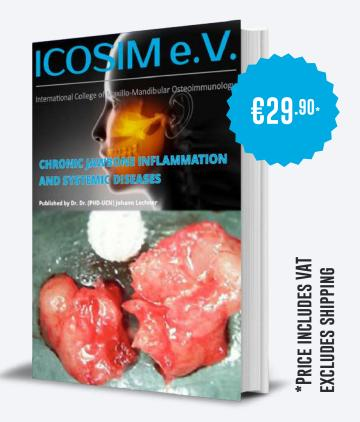


International College of Maxillo-Mandibular Osteoimmunology

## CHRONIC JAWBONE INFLAMMATION AND SYSTEMIC DISEASES

PUBLISHED BY DR. DR. (PHD-UCN) JOHANN LECHNER

Picture
documentation
of Chronic
Osteonecrosis/
Fatty Degenerative
Osteonecrosis in
Jawbone
(COJ/FDOJ).

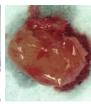


- Different Tumors
- Atypical Facial Pain/Trigeminal Neuralgia
- Rheumatic Complaints
- Internal Diseases
- Immune Diseases
- Neuropathic Diseases
- Chronic Fatigue Sydrome/Burn-Out









To document the osteonecrotic intensity of the FDOJ cases the corresponding individual X-rays are displayed beside/above the FDOJ images.



## **Order Now**

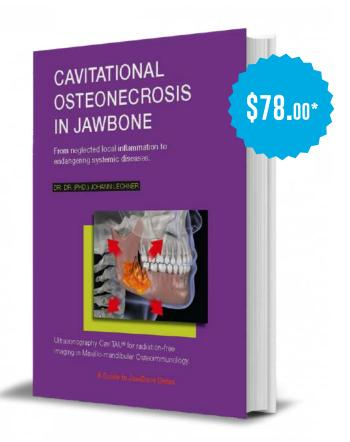
https://shop.icosim.de/Booklet-Chronic-Jawbone-Inflammationand-Systemic-Diseases-EN/1014 The pictures in this booklet show in seven chapters excavated osteonecrotic jawbone marrow (FDOJ) in patients suffering from

ORDER THIS BOOKLET OR THE

## MIND BREAKING NEW BOOK

To give prove to the lowgrade inflammation the corresponding pathohistologic findings are shown below the FDOJ images.

The possible science based interface to chronic RANTES/CCL5 overexpression from FDOJ by literature citations on these chronic immune diseases is shown at the end of each of the seven chapters. Some images include the RANTES/CCL5 expression in pg/mL of the displayed FDOJ.



Title	
Name	First Name
Street, Nr	
Postal code, City	
Date	
Signature	